DATAFORTH

DSCL24 (Multi-Channel)

Factory Configurable Isolators - DIN or Panel Mount

Description

Each multi-channel DSCL24 module provides up to 252 different configurations of process current or voltage inputs and outputs. The factory default setting provides 4-20mA input and output current. Alternatively, users may complete and submit a specific configuration table that instructs the factory on how to solder in configuration jumpers.

Each module provides full 3-way isolation with 2300Vrms CMV input to output and 3700Vrms CMV power supply to I/O protection (Figure 1). Two module versions are offered that accept universal power supply of either 24 to 60VDC or AC and 85 to 230VDC or AC with the alternating current usage accepting 45 to 400Hz power.

Features

- Uses Universal Power Supply of 24 to 60V or 85 to 230V AC/DC
- Factory Configured Soldered Jumpers Allows up to 250+ I/O Settings
- Three-Way Isolation for 2300Vrms Protection
- Prevents Ground-Loop Problems
- Prevents the Transfer of Interference Voltages
 and Currents
- High Accuracy Over Full Span
- No Recalibration or Maintenance Required
- Narrow DIN Package, Mounts up to 27 Devices into a 19" Rack Space
- DIN Rail or Panel Mountable
- CE Compliant

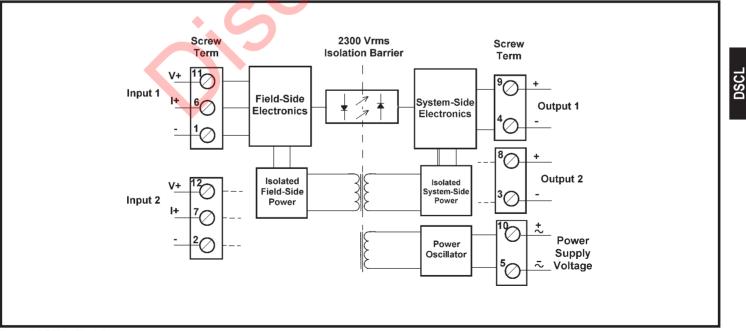


Figure 1: DSCL24 Block Diagram

Visit our website www.dataforth.com

DATAFORTH®

Specifications Typical* at T_A=+25°C and 24VDC or 230VAC ±10% supply voltage Table 1: Configuration Checklist

Module	DSCL24-11,-12
Input Range ⁽¹⁾ Input Limit CMV Input to Output CMV Power Supply to I/O Accuracy (at 250Ω Load) Input Resistance Linearity Stability Input Overshoot	4-20mA 40mA, ±40mA 2300Vrms, 1 min. 3700Vrms, 1 min. ±0.1% Span Typical, ±0.2% Span Max 15Ω Current Mode Included in Accuracy <100ppm/°C <20μA (Typical 5μA)
Output Range ⁽¹⁾ Limit Upper Range Bandwidth, –3dB CMR (50Hz or 60Hz) NMR Response Time Load Resistance Range Output Noise	4-20mA 40mA 15Hz 110dB 16dB at 50/60Hz 30ms, to 90% Span ≤600Ω Current Mode <0.5% p-p
Power Supply Voltage Tolerance Power Consumption	(24 to 60) or (85 to 230)VDC/AC at 45-400Hz DC −15% to +33%, AC ±15% DC ≤1.6W, AC ≤3.4VA
Environmental Housing Material Shock Test Operating Temp. Range Storage Temp. Range Relative Humidity Emissions Immunity	Weight Approximately 180g. Lexan 940 (UL 94 V-O) 50g (3 Shocks, 6 Axis) -25°C to +55°C -40°C to +70°C 0 to 75% Noncondensing EN50081-2 (Radiated, Conducted) EN50082-2 (ESD, RF, EFT)
NOTES:	

NOTES:

* Contact factory or your local Dataforth sales office for maximum values.

(1) 250+ unique I/O ranges are factory configurable. See Table 1 for configuration options.

Configuration Options

The default setting of factory stock modules is 4 to 20mA for both module input and output.

Alternatively, users may complete and submit Table 1 specifics that the factory will use to apply solder-in jumpers configuring the module as desired.

NOTE: Modules once configured for a specific user I/O range cannot be subsequently reconfigured.

Factory Configuration

244

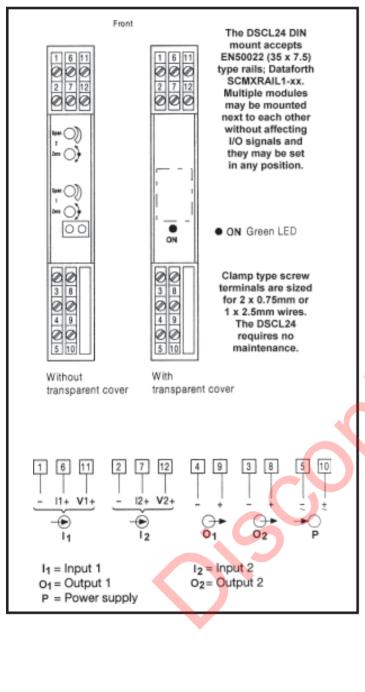
Check-mark the desired Input and Output range for each channel in the table at right. Copy and submit this configuration sheet with your purchase order. The factory will assign a DSCL24-xxxx part number to your specific configuration. This part number may be used on subsequent orders. The 'Span' and 'Zero' potentiometers allow $\pm 10\%$ adjustments beyond the following factory solder jumper settings.

Chn 1	Chn 2
Chn 1	Chn 2
<u> </u>	
1	
<u> </u>	
1	
1	
1	
1	
+ +	
+ + + + + + + + + + + + + + + + + + + +	
+ +	
+ +	
+ +	
+ +	
+ + +	
+ + + + + + + + + + + + + + + + + + + +	
Chn 1	Chr. 2
	Chn 2
+ +	
+	
Ob a 4	04 0
	Chn 2
	Chn 1

For information call 800-444-7644

DATAFORTH[®]

Connection Guide

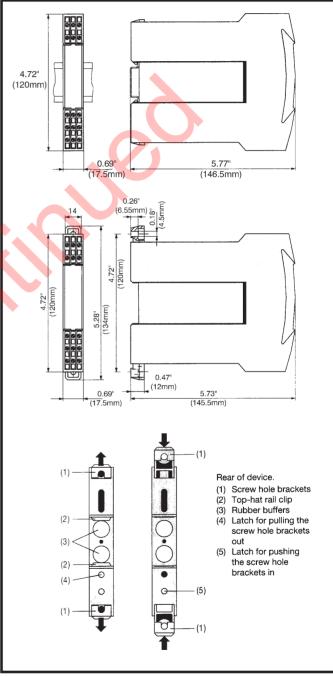


Ordering Information

Model	Input (default [*])	Output (default [*])	Power Supply
DSCL24-11 DSCL24-12	(2) 4-20mA, 4-20mA (2) 4-20mA, 4-20mA	(2) 4-20mA, 4-20mA (2) 4-20mA, 4-20mA	24-60VDC/AC 85-230VDC/AC
NOTES:			

* 250+ unique I/O ranges are factory configurable. See Table 1 for configuration options.

Dimensions and Mounting



Dimensions: Inches (millimeters)

DSCL